



ZXM7-SHLD108 Series

10BB HALF-CELL Double Glass Monocrystalline PFRC PV Module

395-415W

21.17%

0.45%

POWER RANGE

MAXIMUM EFFICIENCY

YEARLY DEGRADATION



12 YEARS PRODUCT WARRANTY



30 YEARS OUTPUT GUARANTEE











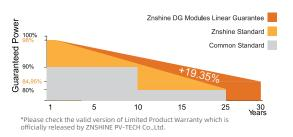
IEC 61215/IEC 61730/IEC 61701/IEC 62716/UL6 1730

ISO 14001: Environmental Management System

ISO 9001: Quality Management System

ISO45001: Occupational Health and Safety Management System

*As there are different certification requirements in different markets.please contact your local znshine sales representative for the specific certificates applicable to the products in the region in which the products are to be used



KEY FEATURES-



Excellent Cells Efficiency

MBB technology reduce the distance between busbars and finger grid line which is benefit to power increase.



Better Weak Illumination Response

More power output in weak light condition, such as haze, cloudy, and early morning.



Anti PID

Ensured PID resistance through the quality control of cell manufacturing process and raw materials.



Adapt To Harsh Outdoor Environment

Resistant to harsh environments such as salt, ammonia. sand, high temperature and high humidity environment.



TIER 1

Global, Tier 1 bankable brand, with independently certified advanced automated manufacturing.

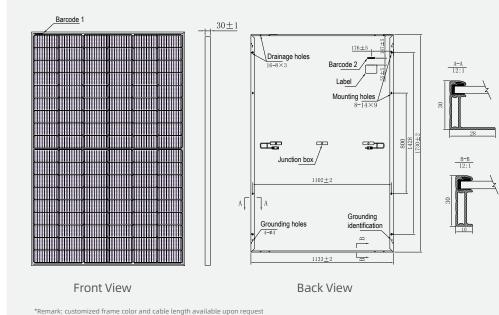


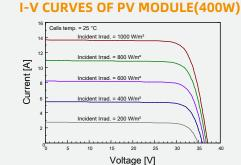
Excellent Quality Managerment System

Warranted reliability and stringent quality assurances well beyond certified requirements.

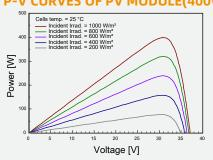


DIMENSIONS OF PV MODULE(mm)





P-V CURVES OF PV MODULE(400W)



ELECTRICAL CHARACTERISTICS | STC*

MECHANICAL DATA

Nominal Power Watt Pmax(W)*	395	400	405	410	415	Solar cells	Mono PERC
Maximum Power Voltage Vmp(V)	30.70	30.90	31.10	31.30	31.50	Cells orientation	108 (6×18)
Maximum Power Current Imp(A)	12.87	12.95	13.03	13.10	13.18	Module dimension	1730×1133×30 mm (With Frame)
Open Circuit Voltage Voc(V)	36.90	37.10	37.30	37.50	37.70	Weight	24.5±1.0 kg
Short Circuit Current Isc(A)	13.63	13.70	13.77	13.84	13.91	Glass	2.0 mm+2.0mm, High Transmission, AR Coated Heat Strengthened Glass
Module Efficiency (%)	20.15	20.41	20.66	20.92	21.17	Junction box	IP 68, 3 diodes
*The data above is for reference only and the	e actual data is	in accordance	e with the prati	cal testing			

Connectors*

cetts offertiation	iso (sine)
Module dimension	1730×1133×30 mm (With Frame)
Weight	24.5±1.0 kg
Glass	2.0 mm+2.0mm, High Transmission, AR Coated Heat Strengthened Glass
Junction box	IP 68, 3 diodes
Cables	4 mm ² ,1200 mm (With Connectors)

*Please refer	to regional	datasheet for	specified	connector

MC4-compatible

ELECTRICAL	CHARACTERISTICS	NMOT

Maximum Power Pmax(Wp)	295.20	299.00	302.70	306.30	310.10
Maximum Power Voltage Vmpp(V)	28.50	28.70	28.90	29.10	29.30
Maximum Power Current Impp(A)	10.35	10.41	10.47	10.53	10.59
Open Circuit Voltage Voc(V)	34.50	34.70	34.80	35.00	35.20
Short Circuit Current Isc(A)	11.01	11.06	11.12	11.18	11.23
*NMOT: Irradiance 800W/m² Ambient Temperature 20°C AM 1.5 Wind Speed 1m/s					

PACKAGING CONFIGURATION *

Piece/Box 36 Piece/Container(40'HQ) 936

*Customized packaging is available upon request

TEMPERATURE RATINGS

MPERATURE RATINGS		WORKING CONDITIONS	
ACT	4490 + 200	Maximum system yeltasa	

NMOT	44°C ±2°C	Maximum system voltage	1500 V DC
Temperature coefficient of Pmax	-0.35%/°C	Operating temperature	-40°C~+85°C
Temperature coefficient of Voc	-0.29%/℃	Maximum series fuse	25 A
Temperature coefficient of Isc	0.05%/℃	Front Side Maximum Static Loading	Up to 5400 Pa
		Rear Side Maximum Static Loading	lin to 2400 Pa

ark:Do not connect Fuse in Combiner Box with two or more strings in parallel connection

🖗 Add : 1#, Zhixi Industrial Zone , JintanJiangsu 213251 , P.R. China 🛮 📞 Tel: +86 519 6822 0233 🛮 🖂 E-mail: info@znshinesolar.com

^{*}STC (Standard Test Condition): Irradiance 1000W/m2, Module Temperature 25±2°C, AM 1.5

Remark: Electrical data in this catalog do not refer to a single module and they are not part of the offer.

They only serve for comparison among different module types.

^{*}Caution:Please be kindly advised that PV modules should be handled and installed by qualified people who have professional skills and please carefully read the safety and installation instructions before using our PV modules.